LED Wall Sconce

The Poplar outdoor wall sconce creates an elegant elongated column of beautifully diffused light. The Poplar is available in three sizes (20cm,40cm,60cm) to meet architectural scale; ideal for way-finding and general outdoor illumination. The Poplar features energy-efficient, fully dimmable integrated LED lamping(Dimming options). Available in two finishes: Bronze and Oak grain.

High quality LM80-tested LEDs

for consistent long-life performance and color

Outstanding protection against the elements:

- Powder coat finishes
- Stainless Steel mounting hardware
- Impact-resistant, UV stabilized frosted acrylic lensing
- IP-65 Rated

SPECIFICATIONS

DELIVERED LUMENS	150 600 900			
WATTS	5 20 30			
VOLTAGE	220-240V(Options120-277V) , with integral transient 2kV surge protection (driver)			
DIMMING	0-10(Options)			
LIGHT DISTRIBUTION	Symmetric			
MOUNTING OPTIONS	Wall			
CCT	2700K, 3000K			
CRI	90+			
COLOR	Bronze and Oak grain			
WET LISTED	IP65			
GENERAL LISTING	CE			
START TEMP	-30°C			
FIELD SERVICEABLE LED	Yes			
CONSTRUCTION	Aluminum			
HARDWARE	Stainless Steel			
FINISH	Powder Coat			
LED LIFETIME	L70; 70,000 Hours			
WARRANTY*	3 Years			
Finishing options	Poplar grape willow Plum			





Poplar







grape

willow

Plum

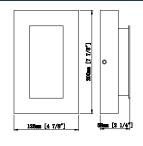
ORDERING INFORMATION LT-BY-927-5W-M-NV

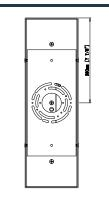
LT-BY	CRI / CCT	POWER	LENS	FINISH	VOLTAGE	DISTRIBUTION	OPTIONS
	927 90 CRI, 2700K 930 90 CRI, 3000K	5W 20W 30W	D DIFFUSE	B BRONZEM Oak grain	NV 220-240V	S SYMMETRIC	UNV 120V-277V (0-10VDimming)




LED Wall Sconce

















Total Lumen Output:	900		
Total Power:	30		
Luminaire Efficacy:	30		
Color Temp:	3000K		
CRI:	90		
BUG Rating:	B0-U3-G1		

